

FMTD65-B, FMTD65-A

Forbes Marshall Thermodynamic Trap with Blowdown Valve and/or Anti-Airbinding Disc

Description

The Forbes Marshall Thermodynamic Trap with blowdown valve, FMTD65-B, is a mainline thermodynamic trap with inbuilt strainer screen and unique three port design. The three port design ensures parallel lifting of the disc and no wear and tear due to uneven seating of the disc enhancing the life of the trap. Integral blowdown valve allows online cleaning of strainer screen. Typical applications include main distribution headers, tube line inlets etc.

During start up air is trapped in the control chamber of the trap. Being air, it cannot condense and hence the pressure will not drop. This causes the trap to fail in closed condition. FMTD65-A is specially designed to overcome this air binding problem. It is a trap with a 100 mesh stainless steel screen and a special anti-air binding disc.



DN 15 and DN 20

Screwed BSPT/NPT/BSP and socket weld ends with blowdown valve.

Available with Class -150, 300 and 600 weld on flanges on request.

Available with IBR certificate.

Limiting Conditions

PMO: Max. Operating Pressure in bar g TMO: Max Operating Temperature in °C

| Parameter | Screwed end | Socket Weld end | |
|----------------|-------------|-----------------|--|
| PMO | 31.5 | 55.0 | |
| TMO FMTD65-B | 400 | 400 | |
| TMO FMTD65-A | 255 | 255 | |
| Hydraulic test | 63.0 | 110.0 | |

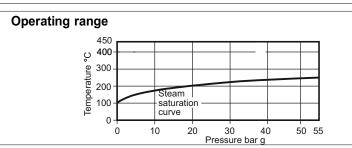
PMOB-Max. Operating back pressure on outlet should not exceed 80% of inlet pressure.

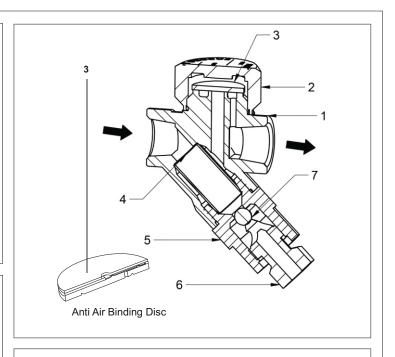
FMTD65-B

Min. inlet pressure for satisfactory operation: 0.25 bar g

FMTD65-A

Min. inlet pressure for satisfactory operation: 0.8 bar g Min. Operating Temperature \cdot : 0 °C

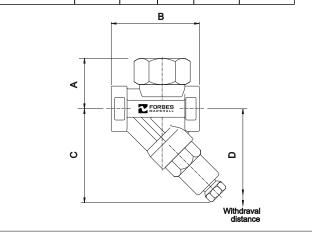




| Sr No | Part | Material | Standard |
|-------|----------------|-----------------|----------------------|
| 1 | Body | Stainless Steel | ASTM A 743 Gr. CA 40 |
| 2 | Сар | Stainless Steel | BS3146 ANC2 |
| 3 | Disc | Stainless Steel | ASTM A 240 SS 420 |
| 4 | Screen | Stainless Steel | ASTM A 240 Type 304 |
| 5 | Blowdown Cap | Stainless Steel | ASTM A276 SS 420 |
| 6 | Blowdown Screw | Stainless Steel | ASTM A276 SS 304 |
| 7 | Blowdown Valve | Stainless Steel | AISI 440B |
| 8 | Grub | Screw Steel | |
| _ 0 | Glub | Sciew Steel | |

Dimensions (approx.) in mm and kg

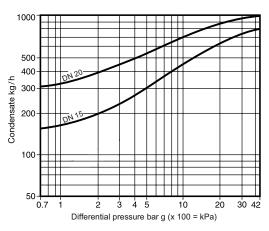
| SIZE | Α | В | С | D | Weight |
|------------|----|----|----|-----|--------|
| DN 15 & 20 | 42 | 68 | 78 | 125 | 1.2 |



Salient Features

- Complete stainless steel construction ensures better mechanical and corrosion resistant properties.
- 2. The seat is hardened by induction hardening process to about 50 Rc to enable withstand continuous water hammering.
- 3. The seat is an integral part of the body, and eliminates leakage prone joints and gaskets.
- 4.Condensate entry below the disc concentric to disc and seat, ensures clean and parallel lift of disc with reference to seat, eliminating any localized uneven wear and tear.
- 5.An inbuilt strainer screen of adequate large area ensures long and trouble free operation.
- Three port design ensures proper lifting and seating of the disc and results in uniform wear, enhancing life of the steam trap.
- Integral blowdown valve facilitates on line cleaning of strainer screen.

Capacity Chart



Installation

Preferably on horizontal pipe line, can be fitted on the position if unavoidable.

Operation of Blowdown Valve

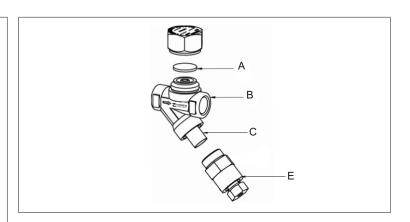
The blowdown valve has a screw (6) which can be unscrewed with a 19 mm A/F spanner to discharge the contents of the strainer screen. To make blowdown screw (6) operational screw the grub screw (6) to 3 threads. The grub screw (8) will prevent the blowdown screw (6) from disengaging from the blowdown cap (5). Ensure grub screw (8) is tightened back. Ensure adequate safety precautions are taken when opening the blow down valve to atmosphere. Hand protection is a must.

How To Order

Example: 1 No. DN 15 Forbes Marshall Thermodynamic Trap with blowdown valve FMTD65-B with screwed BSPT connections.

Optional extras

ISOTUB: An insulating cover on the cap prevents the trap being unduly influenced by excessive heat loss, such as when subjected to low outside temperature, wind, rain etc.



Available Spares

The parts shown in heavy outline are available as spares. Parts drawn in broken line are not supplied as spares.

| Disc and screen kit for FMTD65-B | A+B |
|-----------------------------------------------------|-----|
| Disc and screen kit for FMTD65-A | C+D |
| (with 100 mesh SS Screen and anti-air-binding disc) | |
| Blow down valve | Е |

How to Order Spares

Always order spares by using the description given under 'Available Spares' and state the size and type of trap.

Example: Disc and strainer screen kit for DN 15 Forbes Marshall Thermodynamic Trap with blowdown valve FMTD65-B.

How to Service

Remove isotub if fitted and unscrew cap using spanner. Do not use Stillsons or any similar type of wrench which may cause distortion of the cap. If the disc and the body seating faces are only slightly worn they can be refaced by lapping individually on a flat surface plate. A figure of eight motion and fine aluminum oxide lapping slurry gives the best results.

If the wear is beyond rectification by simple lapping, the seating faces on the body must be ground flat and then lapped and the disc replaces by a new one. The total amount of metal removed in this way should not exceed 0.25 micron. Alternatively, customers may prefer to take advantage of our reconditioned trap scheme which allows this work to be done to original production standards.

When re-assembling, place the disc with the grooved side in contact with body seating face and screw on cap. No gasket is required but a suitable high temperature anti-seize grease should be applied to the threads.

How to clean or replace strainer

Periodical blow down will remove debris within strainer screen. However removal and cleaning /replacing of strainer screen is necessary on occasions. Unscrew blowdown valve assembly, with drawn screen and clean, or if damaged replace with new one. Put the screen into the cap and tighten the blowdown valve with suitable torque.

No gasket is required but a suitable high temperature anti-seize grease should be applied to the threads.



Forbes Marshall Krohne Marshall Forbes Marshall Arca Codel International Forbes Solar Forbes Vyncke

Forbes Marshall Steam Systems

Opp 106th Milestone Bombay Poona Road Kasarwadi, Pune - 411 034. INDIA Tel: 91(0)20-27145595, 39858555 Fax: 91(0)20-27147413

Email: seg@forbesmarshall.com, ccmidc@forbesmarshall.com

B-85, Phase II, Chakan Indl Area Sawardari, Chakan, Tal. Khed Dist. Pune - 410 501. INDIA Tel: 91(0)2135-393400 A-34/35, MIDC H Block Pimpri, Pune - 411 018. INDIA. Tel: 91(0)20-27442020, 39851199 Fax: 91(0)20-27442040

CIN No.: U28996PN1985PTC037806 www.forbesmarshall.com

© All rights reserved. Any reproduction or distribution in part or as a whole without written permission of Forbes Marshall Pvt Ltd, its associate companies or its subsidiaries ("FM Group") is prohibited.

Information, designs or specifications in this document are subject to change without notice. Responsibility for suitability, selection, installation, use, operation or maintenance of the product(s) rests solely with the purchaser and/or user. The contents of this document are presented for informational purposes only. FM Group disclaims liabilities or losses that may be incurred as a consequence of the use of this information.